## BRÓMIC ICE MACHINES REFRIGERATION Self Contained Solid Ice Cube



Solid and crystal clear cube, providing large surface contact for fast beverage cooling. Allows excellent displacement of liquid and enhances drink presentation. These units have an integrated storage bin for compact space utilisation

- Reliable operation and easy installation
- Maximum performance
- Heavy duty machine
- Stainless Steel construction
- Hygienic and clean
- Self-contained unit
- Easy to access ice
- Removable legs
- Efficient production




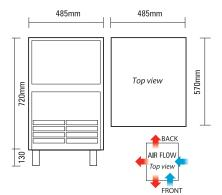
Self Contained Solid Ice Cube IM0032SSC

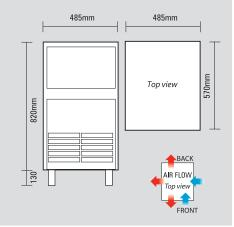


Self Contained Solid Ice Cube IM0043SSC

	IM0032SSC	IM0043SSC
Bromic Part Number	3935135	3935145
Maximum Daily Production kg/24hr*	30kg	36kg
Storage Bin Capacity	17kg	20kg
Dimensions (mm) Without Legs	485w x 570d x 720h	485w x 570d x 820h
Legs (mm)	128h	128h
Max. ambient temp (°C)	40°C	40°C
Power Consumption (Watts)	380W	530W
Plug supplied	Yes, 10amp	Yes, 10amp
Net weight (kg)	45kg	48kg
Refrigerant	R134a	R134a
Colour	Stainless Steel	Stainless Steel
Power Usage*	7.5KWh/24hr	10.5KWh/24hr
* Production/Power usage based on 10°C ambient temp and		
10°C water temp		







www.bromic.com.au

yr LABOUR

WARRANTY